

24551 Assembly Instruction

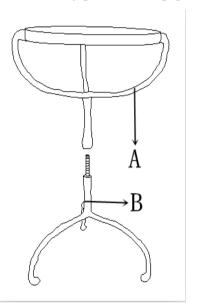
Parts/Hardware list

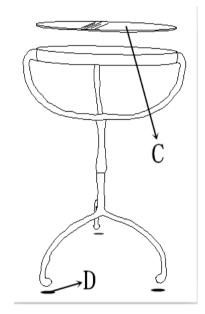
А	Top shelf	1PC	С	Top glass	1PC
В	Tripod Leg	1PC	D	Felt pad	4PCS

1. Take the parts carefully out of the carton, and place them on a flat and soft surface. Make sure the parts will not be damaged.

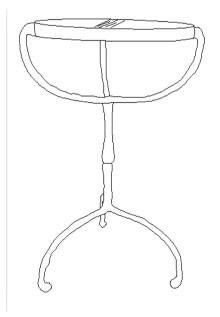
- 2. Screw the Top shelf (A) on Tripod Leg(B) till tight .
- 3. Stick the Felt pad (D) on the bottom of 3 feet of Tripod Leg(B).

4. Please carefully place the Top glass (C) on the Top shelf (A).





5. To clean, wipe with soft dry cloth.



PO BOX 558/3325 GRASSY HILL RD. ROCKY MOUNT, VIRGINIA 24151 www.uttermost.com